





**BI95 ADA S**ERIES

## **FEATURES**

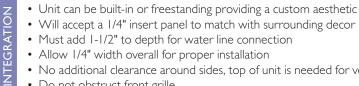
**PERFORMANCE** 

- Daily ice rate of up to 23 lbs of crescent ice
- Stores up to 12 lbs of ice
- Uses less than 3 gallons of water to produce 25 lbs of ice, conserving both energy and water
- Uses less energy than a 75 watt light bulb
- Perfect size crescent ice cubes (1/2"W x 3/4"H x 2-1/2"L)
- Mechanical control monitors ice making operation to ensure maximum daily ice production
- Manual defrost

# INTERIOR / EXTERIOR • 24-3/4" height meets ADA height requirement • No drain required, easy and inexpensive to install and requires only a

1/4" outside diameter water line

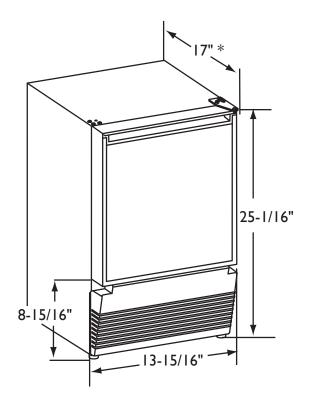
- · Field reversible door
- Vinyl clad textured cabinet is more resistant to scratching, peeling and flaking

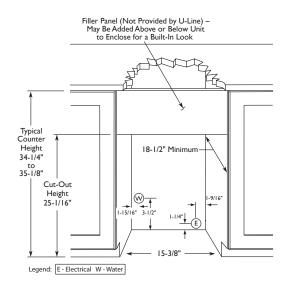


- Will accept a 1/4" insert panel to match with surrounding decor
- Must add I-I/2" to depth for water line connection
- Allow 1/4" width overall for proper installation
- No additional clearance around sides, top of unit is needed for ventilation
- Do not obstruct front grille



No ice shortages here. Produces up to 23 pounds of crescent ice (1/2" W x 3/4" H 2-1/2" L) per day. No drain required.





BI95B Black Model and BI95WH White Model

\* Add I-I/2" for water line clearance

## **DIMENSIONS AND SPECIFICATIONS**

#### **OVERALL DIMENSIONS**

25-1/16" (63.6) Height Width 13-15/16" (35.4) Depth 17" (43.2)

**BI95** ULN-BI95B-00 Black ULN-BI95WH-00 White

# Shipping weight:

Black and white models 66 lbs (30 kg)

Running amps 2.5 18.0 Maximum start-up amps

Amps pertain to voltage rating 110/115 volt, 60 Hz Approximate daily ice production Up to 23 lbs Ice storage Up to 12 lbs

Optional in 220/230 voltage, 50/60 Hz On the 220/230 volt models, amps are decreased by approximately 50 percent.

### Please visit www.u-line.com for installation guide.

All specifications are subject to change without notice.

