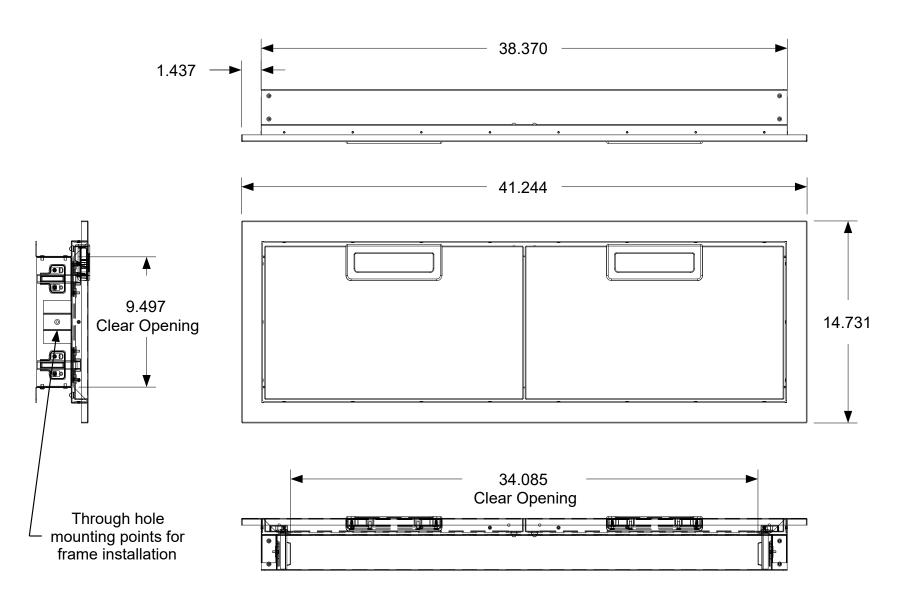
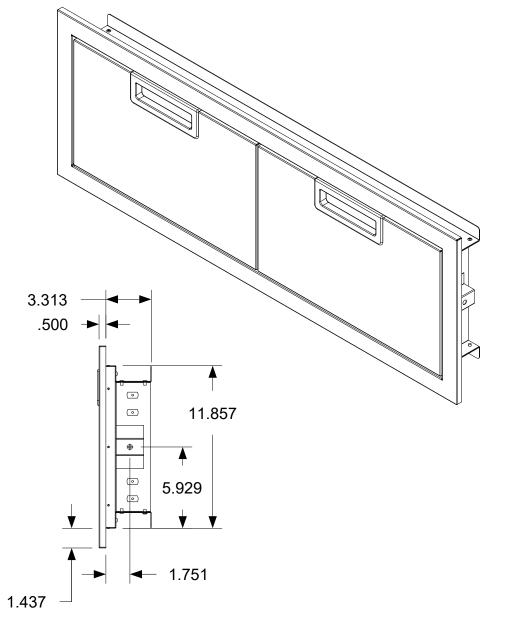


Dimensions shown are the actual physical dimensions. Additional clearances to the cabinetry are dependent on the tolerances of the cut-out. The suggested cut-out dimensions are listed in the chart below but these dimensions can be reduced if the tolerances are controlled. Please refer to the product manual for installation instructions.

	REVISION HISTORY					
REV	DESCRIPTION	DATE	APPROVED			
-	Engineering Release	01/01/2020	Todd Stone			





## CROWN 👸 VERITY

37 Adams Blvd., Brantford, Ontario, N3S 7V8 P: (519) 751-1800 www.crownverity.com

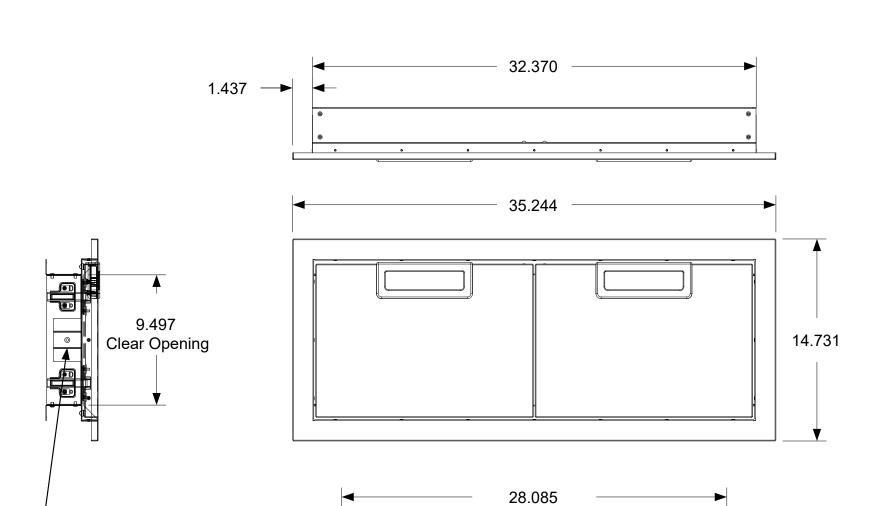
Suggested Cut-	out Dimensions	Dimensions are in inches Linear Tolerance: +/015 Bend Tolerance: +/020 Angular Tolerance: +/- 0.5		
Height	12.125			
Width	38.625			
Depth	3.813	Radial Tolerance: +/005		
Material	SS 304	DRAWN BY: Todd Stone		

TITLE	Infinite Series
	Horizontal Door 36 Inch

SIZE	Custo	mer	DWG NO				REV
В	Crown	Verity		ΙB	36-HD		-
SCALI	E 1·7	01	/01/2020		SHEET	1 of 1	

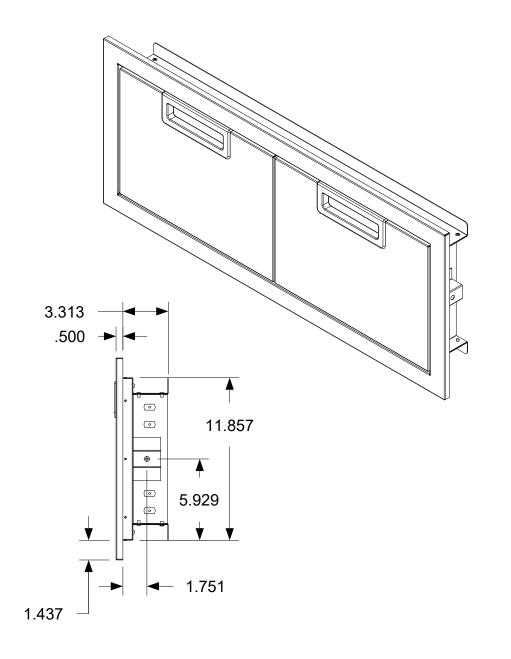
Dimensions shown are the actual physical dimensions. Additional clearances to the cabinetry are dependent on the tolerances of the cut-out. The suggested cut-out dimensions are listed in the chart below but these dimensions can be reduced if the tolerances are controlled. Please refer to the product manual for installation instructions.

Through hole mounting points for frame installation



**Clear Opening** 

REVISION HISTORY						
REV	DESCRIPTION	DATE	APPROVED			
-	Engineering Release	01/01/2020	Todd Stone			



## CROWN 👸 VERITY

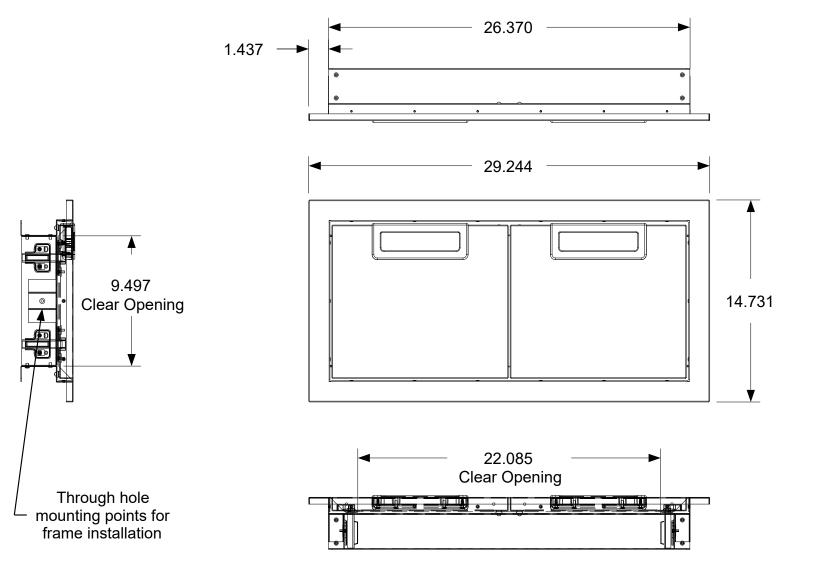
37 Adams Blvd., Brantford, Ontario, N3S 7V8 P: (519) 751-1800 www.crownverity.com

Suggested Cut-	out Dimensions	Dimensions are in inches Linear Tolerance: +/015 Bend Tolerance: +/020		
Height	12.125			
Width	32.625	Angular Tolerance: +/- 0.5		
Depth	3.813	Radial Tolerance: +/005		
Material	SS 304	DRAWN BY: Todd Stone		

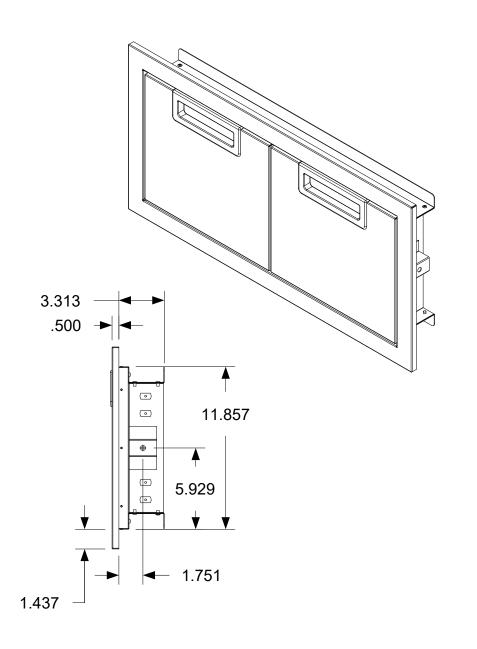
TITLE	Infinite Series
	Horizontal Door 30 Inch

SIZE	Custo	mer	DWG NO				REV
В	Crown	Verity		ΙB	3130-HD		-
SCALI	E 1.7	01	/01/2020		SHEET	1 of 1	

Dimensions shown are the actual physical dimensions. Additional clearances to the cabinetry are dependent on the tolerances of the cut-out. The suggested cut-out dimensions are listed in the chart below but these dimensions can be reduced if the tolerances are controlled. Please refer to the product manual for installation instructions.



	REVISION HIST	ORY	
REV	DESCRIPTION	DATE	APPROVED
-	Engineering Release	01/01/2020	Todd Stone



## CROWN 👸 VERITY

37 Adams Blvd., Brantford, Ontario, N3S 7V8 P: (519) 751-1800 www.crownverity.com

Suggested Cut-	out Dimensions	Dimensions are in inches Linear Tolerance: +/015 Bend Tolerance: +/020		
Height	12.125			
Width	26.625	Angular Tolerance: +/- 0.5		
Depth	3.813	Radial Tolerance: +/005		
Material	SS 304	DRAWN BY: Todd Stone		

TITLE	Infinite Series
	Horizontal Door 24 Inch

SIZE	Custo	mer	DWG NO				REV	
В	Crown	Verity		IE	3124-HD		-	
SCALI	E 1·7	01	/01/2020		SHEET	1 of 1		