

OUTDOOR—STORAGE

Built-In Storage Drawer & Access Doors



Standard Features & Accessories

Storage Drawers include

- Available widths match the outdoor warming drawers and provide a consistent look
- Extra-large storage capacity—perfect for storing barbeque tools, seasonings, and other grilling accessories
 - o SD170T—2.2 cu. ft.
 - 1.7 cu. ft.
 - o SD100T—2.4 cu. ft 1.9 cu. ft.
 - o SD160T—3.0 cu. ft. 2.4 cu. ft.
- Can be installed indoors also
- Entire drawer removes for easy cleaning

- Constructed of durable 18-gauge, stainless steel for commercial-style construction, design, and styling
- Sealed to protect contents from the elements
- Equipped with a latch to keep drawers securely closed
- Stainless steel roller-bearing glides for smooth drawer operation

Access Doors include

- For installation with Viking Outdoor products
- Door(s) coordinate with other Viking outdoor products
- Rugged, stainless steel construction
- Tubular handle(s)

- Each door measures approx. 16"W. x 20"H.
- Hidden pivot point hinges
- o On AD1620T model, the door can be mounted with left or right door swing

Model Options



Storage Drawer

FINISH DETAILS

- Stainless Steel (SS)
- Brass Trim Option (BR)—nameplate and handle/brackets. Brass components have a durable protective coating for maintenance-free normal use.



AD1620T Single Access Door



AD2820T Double Access Doors

ORDERING INSTRUCTIONS

If ordering optional brass trim, specify code at end (SD170T-BR).





OUTDOOR—STORAGE

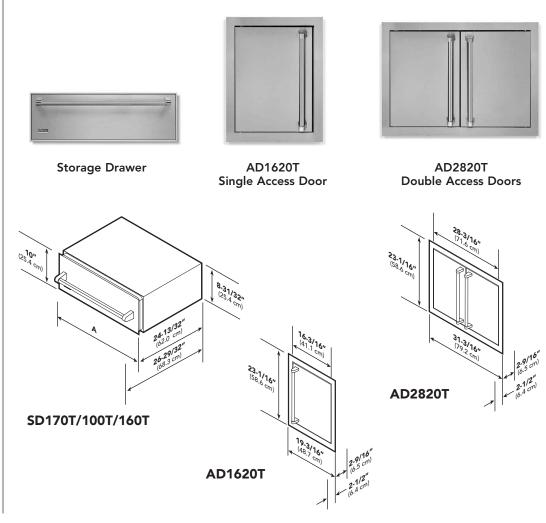
Built-In Storage Drawer & Access Doors



Please see Installation Notes and Accessories for important information, including grills.

Dimensions & Specifications

PRODUCT DIMENSIONS

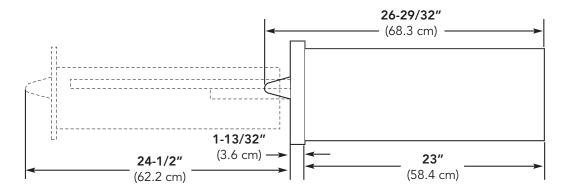


	SD170T	SD100T	SD160T
Overall width (A)	26-1/2" (67.3 cm)	29-1/2" (74.9 cm)	35-1/4" (89.5 cm)
Overall height (from bottom)		10" (25.4 cm)	
Overall depth (from rear)			
To front edge of trim		24-13/32" (62.0 cm)	
To end of handle		26-29/32" (68.3 cm)	
With drawer fully extended		49-3/32" (124.7 cm)	
Interior dimensions			
Interior width	21-3/8" (54.3cm)	24-1/2" (62.2cm)	30-1/8" (76.5cm)
Interior height		5-7/8" (5.9cm)	
Interior depth		23" (58.4cm)	
Approx. ship weight lbs. (kg)	86 (38.7)	97 (43.5)	112 (50.4)
	AD1620T		AD2820T
Overall width (including trim)	19-3/16" (48.7 cm)		31-3/16" (79.2 cm)
Door(s) only	16-3/16" (41.1 cm)		28-3/16" (71.6 cm)
Overall height (including trim)		23-1/16" (58.6 cm)	
Door(s) only		20-3/16" (50.9 cm)	
Overall depth (recessed)		2-9-16" (6.5 cm)	
From cabinet front to end of handle		2-1/2" (6.4 cm)	
With door fully open	15-7/16" (39.2 cm)		13-3/8" (34.0 cm)
Approx. ship weight lbs. (kg)	50 (22.5)		75 (32.8)

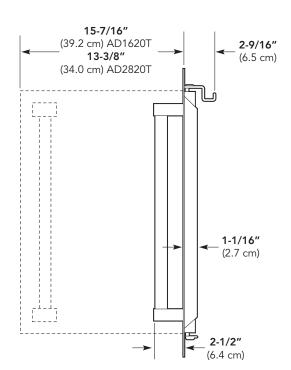


Dimensions & Specifications

DRAWER EXTENSION & DOOR SWING



SD170T/100T/160T



AD1620T/2820T



OUTDOOR—STORAGE **Built-In Storage Drawer & Access Doors**





• Not applicable



ELECTRICAL

• Not applicable



PLUMBING

• Not applicable

Installation Requirements

ACCESS REQUIREMENTS

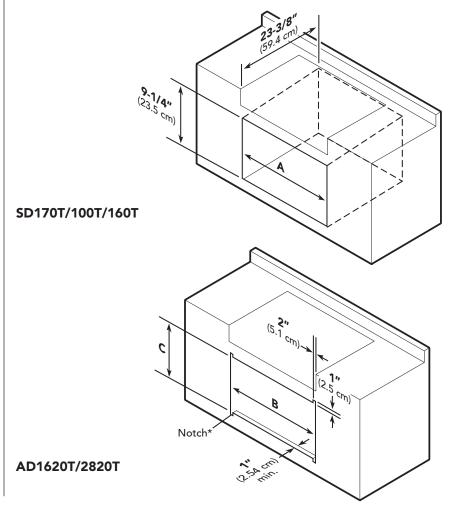
Storage Drawer



AD1620T Single Access Door



AD2820T **Double Access DoorsDouble Access Doors**



	SD170T	SD100T	SD160T
Cutout width (A)	25" (63.5)	28" (71.1 cm)	33-3/4" (85.7 cm)
Cutout height		9-1/4" (23.5 cm)	
Cutout depth		23-3/8" (59.4 cm)	

	AD1620T	AD2820T	
Cutout width (including notches*) (B)	16-1/4" (41.3 cm) min. to	28-1/4" (71.8 cm) min. to	
	18-1/4" (46.4 cm) max.	30-1/4" (76.8 cm) max.	
Cutout height (opening only) (C)	20-1/4" (51.4 cm) min. to 20-1/2" (52.1 cm) max.		
Cutout depth	1" (2.54 cm)		





OUTDOOR—STORAGE **Built-In Storage Drawer & Access Doors**

WARRANTY SUMMARY*

- One-year full warranty—complete product (w/in-home repairs)
- Lifetime limited warranty—all stainless steel components (includes rust-through)
- Two-year limited warranty—door hinges/drawer slides
 Ninety-day limited warranty—cosmetic parts (glass, painted, & decorative items)

^{*} For complete warranty see Use & Care Guide. Warranty valid on Viking products shipped within the United States and Canada.

